

Braking Devices VersiBrake 230/400-6/25/30LT

3.07

Features:

- DC braking with one-way rectification
- suitable for all asynchronous motors and for mono phase motors
- controlled by microcontroller
- easy mounting, also for retrofitting into existing plants
- wear-resistant and maintenance-free
- integrated braking contactor
- for snap-on mounting onto 35mm DIN rail
- degree of protection IP 20
- successor for braking devices type BR and BR-L



Braking Devices VB 230-6/25/30LT VB 400-6/25/30LT

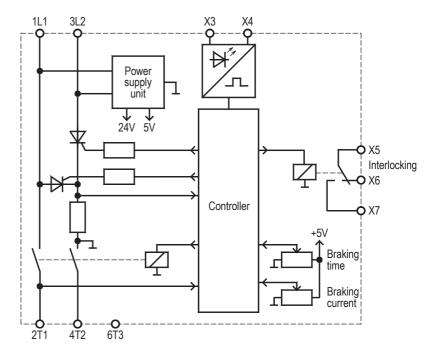


Function:

- direct online start via motor contactor
- overload protection
- braking current control
- automatic remanence time optimization
- braking current infinitely adjustable 10-100%
- braking interrupt is possible
- restart 1,2s after braking interrupt
- braking time adjustable
- potential-free output for motor contactor interlocking during braking; also usable to energize the star contactor during braking

Typical Applications:

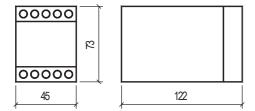
sawing machines centrifuges wood working machines textile machines conveying systems



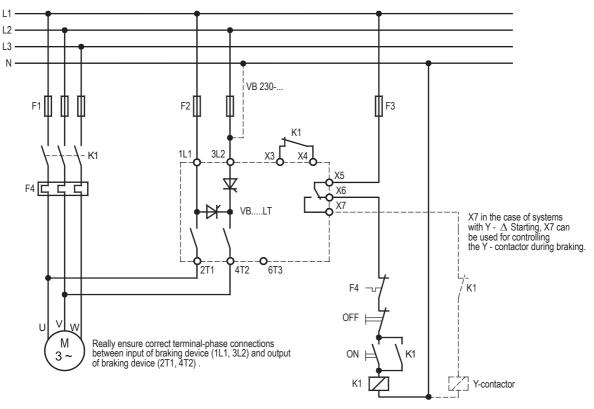
Type designation	VB 230-6LT	VB 230-25LT	VB 230-30LT	VB 400-6LT	VB 400-25LT	VB 400-30LT
Mains voltage acc. to DIN EN 50160 (IEC 38)	220/240V ±10% 50/60Hz			380/415V ±10% 50/60Hz		
Power draw of electronics	3 VA					
Recommended for rated motor currents up to	0,3 3A	2 12,5A	2 15A	0,3 3A	2 12,5A	2 15A
Rated device current upto a braking time of 20s	6A	25A	30A	6A	25A	30A
Rated device current at a braking time of 30s	6A	17A	20A	6A	17A	20A
max. Braking frequency at a braking time of 5s	1/8s	1/60s	1/90s	1/8s	1/60s	1/90s
I ² t- value of power semiconductors	310A2s	1250A2s	1350A2s	310A2s	1250A2s	1350A2s
Braking voltage	0 110VDC			0 220VDC		
max. Braking time	0 30s (special device 0 60s available)					
Contact rating (control relay)	3A/250V					
Delay time for reduction of residual e.m.f.	Self-optimizing in the range between 0,2 1,8s					
max. Cross-sectional area for connection	2x 2,5mm² per terminal					
Ambient / Storage temperature	0°C 45°C / -25°C 75°C					
Weight	0,6kg					
Order number	2B200.23006	2B200.23025	2B200.23030	2B200.40006	2B200.40025	2B200.40030

Please observe supplementary sheet with dimensioning rules.

Dimensions:



Connection Diagramm:



EMC

The limit values for emitted interference according to the applicable device standards do not rule out the possibility that receivers and susceptible electronic devices within a radius of 10m are subjected to interference. If such interference, which is definitely attributable to the operation of the braking devices "VB", occurs, the emitted interference can be reduced by taking appropriate measures. Such measures are, e.g.:

To connect reactors (3mH) or a suitable mains filter in series before the braking device, or to connect X-capacitors (0,15µF) in parallel to the supply voltage terminals.